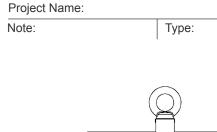
UHXE SERIES INDUSTRIAL LIGHTING



UHXE-165-220W-MCTP4-SR-WH POWER AND CCT- ADJUSTABLE UFO HIGHBAY





Customer Name:

SELECTION:

In a aluminium shell designed for heat dissipation, UHXE is IP65 water resistant rated and ideal for general site lighting, alleys, loading docks, doorways, pathways, parking areas, warehouses and storage buildings.

12 1/7" (W) X 2 1/2" (H)

12 1/7 "

Features

- Waterproof design, suitable for wet locations
- Aluminum Heat Sink, Outdoor Powder Coating Finish
- Optical Lens: PC Materials High Light Transmittance, Anti-UV, Fire-Resistant
- Multi Color Temperature & Multi Power (Selectable Switch Located On The Driver Housing)

Technical Specifications

Electrical:

Input Wattage: 165W/190W/220WInput Voltage: 120-277V 50/60Hz

Power Factor: >0.9THD: <20%

Efficacy: 140 LPW

Mechanical:

- Aluminum Heat Sink, Outdoor Powder Coating Finish
- Nano Coating Heat Dissipation Technology
- Optical Lens: PC Materials High Light Transmittance, Anti-UV, Fire-Resistant
- Twist-Lock Zhaga Socket Pre-Installed. See Motion Sensor Accessories.
- 3.3' SJTW 18,3 AWG Power Cable
- 3.3' SJTW Dimming Cable
- LED PCB Board: High Conductive, Waterproof, Aging Resistance, salt mist Resistance, Ensure the Safety and Long Lifespan
- Operating temperature: -40°F to 122°F
- IP rating: IP65, Wet Locations
- 5-Year Warranty

Lighting:

- Dimming: 0~10V
- Total Lumens: 30800LM
- Multi Color Temperature & Multi Power (Selectable Switch Located On The Driver Housing)
- Color Temperatures: 3000K/3500K/4000K/5000K
- Color Rendering index: > 80
- Beam Angle: 90°Lifespan: 50,000 Hrs

Applications:

 Ideal for general site lighting, alleys, loading docks, doorway, pathway, parking areas, warehouses and storage buildings.



• 220W | 30800LM | UHXE-165-220W-MCTP4-SR







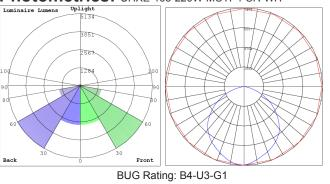


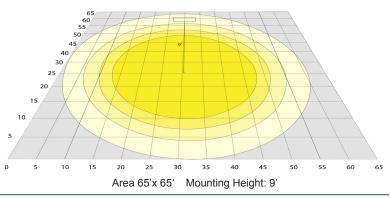






Photometrics: UHXE-165-220W-MCTP4-SR-WH





Performance Table: UHXE-165-220W-MCTP4-SR-WH

MODEL NO.	Wattage	Voltage	Lumens	Color Temp	BUG Rating	LPW
UHXE-165-220W-MCTP4-SR-WH	165W 190W 220W	120-277V	23100LM 26600LM 30800LM	3000K 3500K 4000K 5000K	B4-U3-G1	140

Sample Ordering

Model Wattage Wattage Color Temp. Sensor Reasdy Housing

UHXE -165 **–** |220W| **–** |MCTP4| WH

Accessories:

Blank = No Accessory

HB-RING = HIGHBAY TOP RING ADAPTER, 1/2in

HB-EB-50/75 = HIGHBAY EXPANSION BUSHING FROM 1/2in TO 3/4" UHX-SMB = UHX SERIES SURFACE MOUNTING YOKE BRACKET

UHX-SC = UHX SERIES 22" SAFETY CABLE

UHXE-PCR-B-90D = UHXE 165-220W 90-DEGREE PC REFLECTOR

UHXE-PCR-B-60D = UHXE 165-220W 60-DEGREE PC REFLECTOR
UHXE-RPMB = UHXE 3.3 FT. RIGID PIPE STAND WITH TOP CANOPY

UHX-SA-5075 = 1/2 IN STEM-MOUNTING ADAPTER WITH CABLE PASSAGE WITH 1/2 IN TOP THREAD WEC-3PR-72-TLB-WH = 600W Max, ZHAGA 12-24VDC PIR SENSOR, WHITE, WITH BASE (OPTIONAL

REMOTE CONTROL WEC-3RC)

UHXE-PCC-B = UHXE-165-220W BOTTOM COVER FOR PC REFLECTOR, FITS BOTH 60D 90D

Factory-Installed Option:

OPT-EM-UHX = EXTERNAL EMERGENCY BACKUP BATTERY INSTALLED ON TOP OF THE FIXTURE OPT-HBC=125TL-WH = NEMA TWIST-LOCK PLUG 8FT, 15A, 125V, 16/3TL, WHITE OPT-HBC=277TL-WH = NEMA TWIST-LOCK PLUG 8FT, 15A, 277V, 16/3TL, WHITE

OPT-HBC=125SB-WH = STRAIGHT BLADE PLUG 10FT, 15A, 125V, 18/3TL, WHITE OPT-SEN-UHX = MICROWAVE BI-LEVEL SENSOR

ACCESSORIES:



UHXE-PCC-B UHXE-165-220W Bottom

Cover For Pc Reflector, Fits Both 60D 90D

FACTORY-INSTALLED OPTION:



OPT-EM-UHX EXTERNAL EMERGENCY BACKUP BATTERY INSTALLED ON TOP OF THE FIXTURE (The bracket can be painted)







ACCESSORIES:



HB-RING HIGHBAY TOP RING ADAPTER, 1/2in



HB-EB-50/75 HIGHBAY **EXPANSION BUSHING FROM 1/2in** TO 3/4"



UHXE-SMB UHXE SERIES SURFACE MOUNTING YOKE BRACKET



UHX-SC UHX SERIES 22" SAFETY CABLE



UHX-SA-5075 1/2 IN STEM-MOUNTING **ADAPTER WITH CABLE PASSAGE WITH 1/2 IN TOP THREAD**



UHXE-RPMB UHXE 3.3 FT. RIGID PIPE STAND WITH TOP CANOPY



UHXE-PCR-B-90D UHXE-165-220W 90-DEGREE PC REFLECTOR



UHXE-PCR-B-60D WEC-3PR-72-TLB-WH **UHXE-165-220W 60-DEGREE PC REFLECTOR**



600W Max, ZHAGA 12-24VDC PIR SENSOR, WHITE, WITH **BASE (OPTIOANL REMOTE** COTROL WEC-3RC)

FACTORY-INSTALLED OPTION:



OPT-HBC-125SB-WH STRAIGHT BLADE PLUG 10FT, 15A, 125V, 18/3TL, WHT



OPT-HBC-125TL-WH NEMA TWIST-LOCK PLUG 8FT, 15A, 125V, 16/3TL, WHT



OPT-HBC-277TL-WH NEMA TWIST-LOCK PLUG 8FT, 15A, 277V, 16/3TL, WHT



